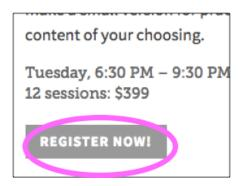
How To Register Online

STEP 1
Visit CreativeArtsWorkshop.org to explore **Classes** and **Workshops**

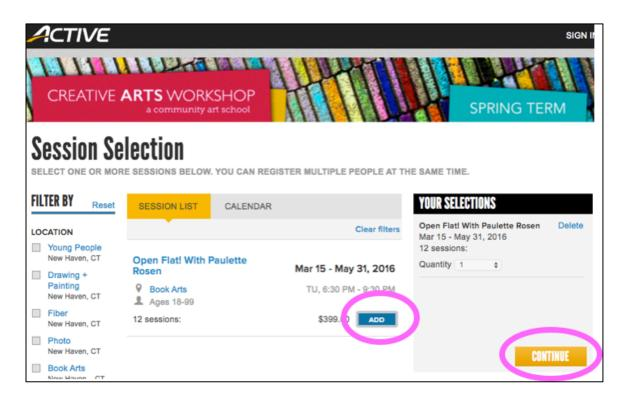


STEP 2
Click the **Register Now** button underneath description of course to leave our website and enter the Active registration website



How To Register Online

STEP 3
Click **Add** to select course cart and then **Continue** to checkout



STEP 4
Sign-in with **Email Address** and **Password** then press **Next**

1 LOOKUP ACCOUNT	
To complete registration faster, let's check if you have an account.	
* Email address	
NEXT	

Questions?

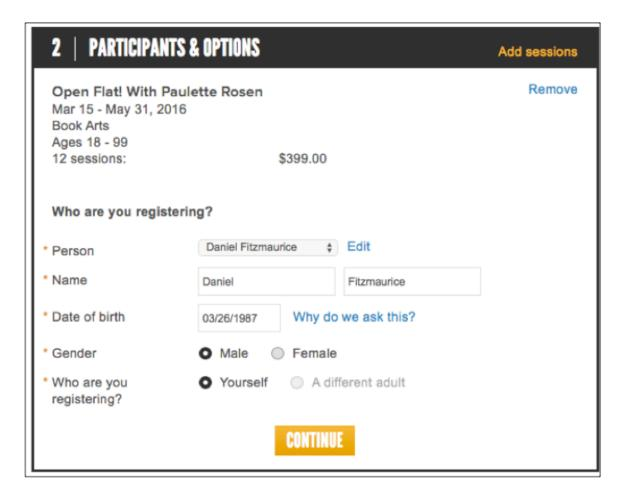
Contact Katrina Goldburn, Registrar - Katrina@CAWmail.org | 203 562 4927 x14

How To Register Online

STEP 5

If participant does not have an account with the Active system, type **Name**, **Date of Birth**, and **Gender** then click **Continue**

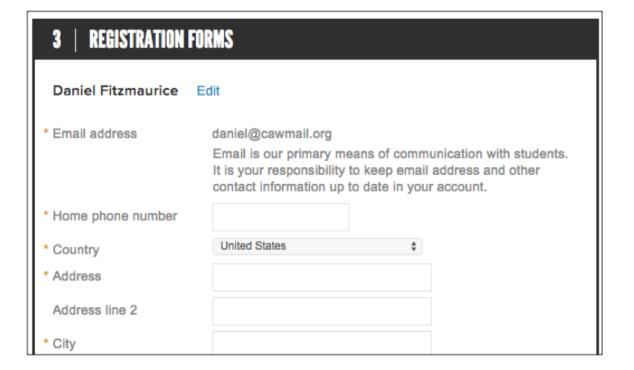
If participant has an account, choose participant then click Continue



Questions?

How To Register Online

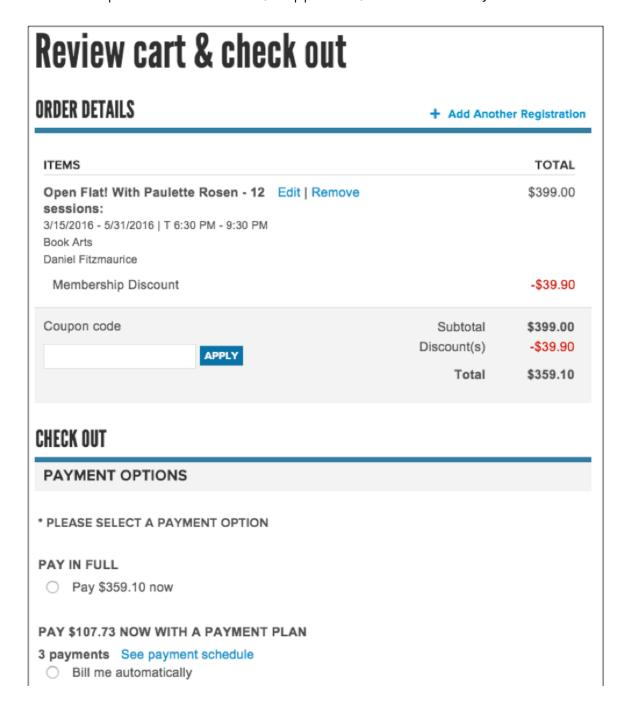
STEP 6 Complete registration forms If participant has an account, these fields will automatically fill-in



Questions?

How To Register Online

STEP 7 Add coupon code, select payment option, and enter payment information Membership or bundle discounts, if applicable, are automatically calculated

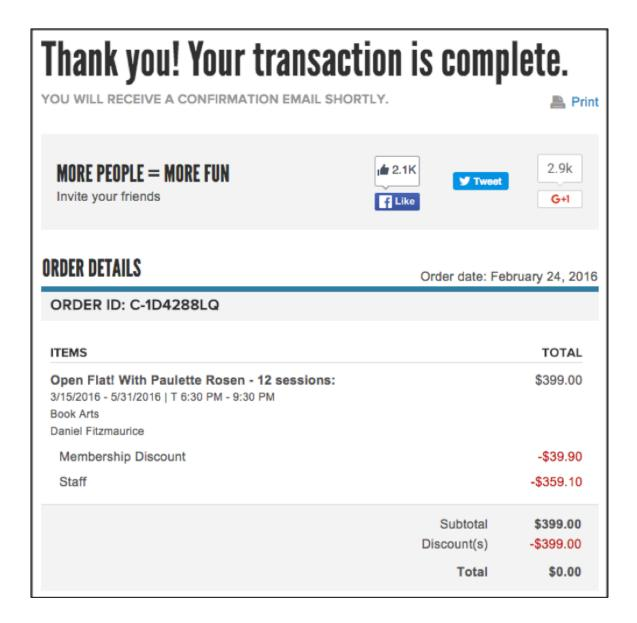


Questions?

Contact Katrina Goldburn, Registrar - Katrina@CAWmail.org | 203 562 4927 x14

How To Register Online

STEP 8 View confirmation screen

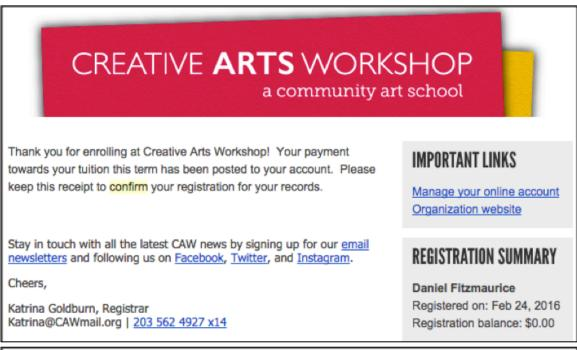


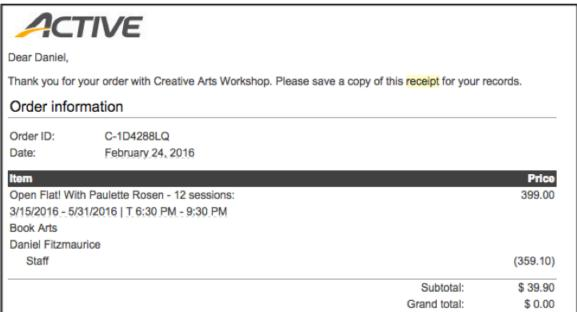
Questions?

How To Register Online

STEP 9

You will receive a confirmation email from CAW and receipt from Active by email





Questions?

Contact Katrina Goldburn, Registrar - Katrina@CAWmail.org | 203 562 4927 x14